# Role of nicotinic acetylcholine receptor subtypes on nicotine's enhancing effect on electrical field stimulation elicited contractile responses in rabbit urine bladder

G.S. OZTURK FINCAN<sup>1</sup>, I.M. VURAL<sup>2</sup>, S.S. YILDIRIM<sup>3</sup>, F. ISLI<sup>2</sup>, E. DILEKOZ<sup>1</sup>, S. ERCAN<sup>4</sup>, Y. SARIOGLU<sup>1</sup>

<sup>1</sup>Department of Medical Pharmacology, Faculty of Medicine, Gazi University, Ankara, Turkey <sup>2</sup>Turkish Medicines and Medical Devices Agency, Ministry of Health, Ankara, Turkey <sup>3</sup>Department of Medical Pharmacology, Faculty of Medicine, Kırıkkale University, Kırıkkale, Turkey <sup>4</sup>Member of Turkish Academy of Science, Turkey

**Abstract.** – OBJECTIVE: This study aims to investigate the contribution of presynaptic nicotinic acetylcholine receptors (nAChRs) sub-types to nicotine-induced enhancement in electrical field stimulation (EFS) EFS-mediated contractile responses in rabbit urine bladder smooth muscle preparations.

MATERIALS AND METHODS: Rabbit urine bladder smooth muscle strips were placed in organ baths containing 20 ml of an aerated Krebs-Henseleit solution, and contractions were recorded using isometric force displacement transducers. Following the acquisition of control EFS (60 V, 8 Hz, 1 ms) responses, nicotine was added to the bath at a  $3\times10^{-5}$  M concentration, and EFS responses were obtained. The effect of nAChR antagonists on nicotine-induced augmentation in EFS-mediated responses was investigated in the presence of hexamethonium, dihydro- $\beta$ -erythroidine, mecamylamine, and  $\alpha$ -bungarotoxin.

**RESULTS:** Tetrodotoxin (TTX; 10<sup>-6</sup> M) completely blocked EFS-induced contractile responses in smooth muscle strips. Similarly, Atropine (10<sup>-6</sup> M), when administered with  $\alpha,\beta$ -methylene adenosine triphosphate ( $\alpha,\beta$ -methylene-ATP) (10<sup>-5</sup> M), completely blocked EFS responses. Nicotine significantly enhanced EFS-mediated contractile responses (23.67% ± 1.75). Nicotine-induced increases in EFS responses were largely inhibited by hexamethonium, mecamylamine, and dihydro- $\beta$ -erythroidine, whereas  $\alpha$ -bungarotoxin only partly inhibited these enhancements.

**CONCLUSIONS:** These findings demonstrate that EFS-induced neurogenic contractions in rabbit urine bladder smooth muscle strips are mediated by purinergic and cholinergic transmissions, and the  $\alpha 4\beta 2$ ,  $\alpha 3\beta 4$ , and  $\alpha 7$  sub-types of nAChRs contribute to the enhancement ef-

# fect of nicotine on EFS-induced contractile responses.

Key Words:

Nicotine, Electrical field stimulation, Nicotinic acetylcholine receptors, Urine bladder.

# Introduction

Nicotine, a biologically active substance also found in tobacco, is a non-specific agonist of nicotinic acetylcholine receptors (nAChRs), which are dispersed throughout both the central and the peripheral nervous systems and in non-neuronal tissues, including the immune system, intestinal epithelium, lungs, and skin<sup>1-3</sup>. Ganglionic nAChRs are heterogeneous in their functional and pharmacological characteristics, a finding consistent with the expressions of various nAChR subunits. Seventeen types of nAChR subunits ( $\alpha$ 1-10,  $\beta$ 1-4,  $\gamma$ ,  $\delta$ , and  $\varepsilon$ ) have been identified to date<sup>4.5</sup>. Autonomic ganglia express  $\alpha$ 3 and  $\beta$ 4 at high levels, but they also contain mRNA transcripts for the  $\alpha$ 4,  $\alpha$ 5,  $\alpha$ 7, and  $\beta$ 2 nAChR subunits<sup>6-8</sup>.

There are numerous reports that define the modulating properties of nAChRs on synaptic neurotransmission in the body<sup>2</sup>. We have previously demonstrated that nicotine increased electrical field stimulation (EFS)-evoked contractile responses, possibly by facilitating neurotransmitter release from nerve terminals in rabbit bladders in a nitric oxide- and prostaglandin-independent manner<sup>9</sup>. We have also shown that nicotine enhances the contractile responses of the rabbit

gastric fundus, corpus cavernosum, and myometrium in response to EFS<sup>10-12</sup>.

Neuronal nAChRs contribute to the control of bladder function by mediating fast synaptic transmissions between preganglionic and post-ganglionic bladder neurons<sup>13</sup>. Autonomic ganglia are found to express more than one nicotinic receptor subtype<sup>6-8</sup>, and bladder ganglia likely express multiple nicotinic receptor subtypes. For instance, mRNA expression of  $\alpha 3$ ,  $\alpha 5$ ,  $\alpha 7$ ,  $\beta 3$  and  $\beta 4$  nicotinic receptor subunits were identified in rat urothelial cells<sup>14</sup>.

In the present study, we aimed to characterize the possible involvement of nAChR sub-types in nicotine-mediated EFS-evoked contractile response augmentation in rabbit urine bladders.

# Materials and Methods

# Animals and Tissue Preparation

In total, 12 New Zealand albino male adult rabbits  $(3.0 \pm 0.5 \text{ kg} \text{ body weight})$  aged between 4 and 6 months were used in the study. They all received standard laboratory food and tap water ad libitum. The experimental protocol for the study was reviewed and approved by the Local Ethics Committee for Animal Experiments of the Gazi University (G.U.ET-05.073). Rabbits were sacrificed by an intravenous overdose of thiopental sodium (50 mg/kg). Their urine bladders were quickly excised, opened lengthwise, and emptied. Four uniform longitudinal detrusor strips (15 mm long × 3 mm wide) were obtained from the bladders after adherent fat and connective tissues were removed.

# Organ Chamber Experiments

All tissues were then placed in 20-ml organ baths containing a Krebs-Henseleit solution (composition in mmol/l: NaCl, 118; KCl, 4.7; Ca-Cl<sub>2</sub>•2H<sub>2</sub>O, 1.3; MgCl<sub>2</sub>•6H<sub>2</sub>O, 0.5; Na<sub>2</sub>HPO<sub>4</sub>•2H<sub>2</sub>O, 0.9; NaHCO<sub>3</sub> 24.9; and glucose monohydrate, 11), maintained at 37°C, and aerated with 95% O<sub>2</sub> and 5% CO<sub>2</sub> during the entire experiment. Each strip was mounted under 1 g of isometric resting tension. Tissues were equilibrated for 60 min, with frequent washes at 15-min intervals. Isometric contractions were evoked by EFS using a pair of platinum electrodes with a stimulation frequency of 8 Hz and 10-s trains of impulses delivered every 2 min. Pulses of 1-ms duration (60 V) were delivered by a stimulator (STPT 03, May Research Stimulator; COMMAT Iletisim Co., Ankara, Turkey). EFS-evoked responses were recorded by isometric force displacement transducers (FDT10-A, May IOBS 99; COMMAT Iletisim Co.) connected to an online computer with a four-channel transducer data acquisition system (MP30B-CE; BIOPAC Systems Inc., Santa Barbara, CA, USA) using a software (BSL PRO v 3.6.7; BIOPAC Systems Inc.) that also had the capacity to analyze the data.

To test the contribution of cholinergic and purinergic components, the tissue was treated either with atropine  $(10^{-6} \text{ M})$ , a muscarinic receptor blocker, or with  $\alpha$ ,  $\beta$ -methylene-ATP (10<sup>-5</sup> M), a purinergic agonist that desensitizes purinergic receptors, 30 min after the EFS-induced responses reached a steady state. The effects of tetrodotoxin (TTX)  $(10^{-6} \text{ M})$  on EFS-induced responses were also tested. Nicotine was then added to the bath media at a concentration of  $3 \times 10^{-5}$  M (n=8). To avoid any possible habituation effect or tachyphylaxis, EFS was terminated after five contractions were achieved and the preparations were washed for 1 h at every 15-min interval. Following the tissue wash, EFS was delivered again and the same experimental procedure was performed with the same tissue in the presence of hexamethonium (a non-specific nAChR antagonist;  $10^{-4}$  M, n = 5), dihydro- $\beta$ -erythroidine  $(\alpha 4\beta 2 \text{ nAChR antagonist}; 10^{-5} \text{ M}, n = 5),$ mecamylamine ( $\alpha$ 3 $\beta$ 4 nAChR antagonist; 10<sup>-5</sup> M, n = 5), or  $\alpha$ -bungarotoxin ( $\alpha$ 7 nAChR antagonist;  $3 \times 10^{-7}$  M, n = 5). Antagonists were added to the organ baths 30 min prior to nicotine administration.

# Drugs

All drugs (atropine sulfate,  $\alpha$ , $\beta$ -methylene-ATP, TTX, nicotine, hexamethonium hydrochloride, dihydro- $\beta$ -erythroidine, mecamylamine, and  $\alpha$ -bungarotoxin) used in the study were obtained from Sigma-Aldrich (St. Louis, MO, USA). Stock solutions of drugs were dissolved in distilled water and stored at -20°C until use. The drugs were diluted in Krebs solution to the required final concentration on the day of use.

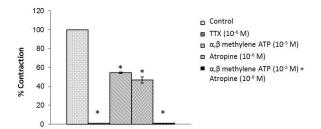
#### Statistical Analysis

Nicotine-induced increases were expressed as percentages with regard to control. The maximum of the five EFS-evoked contraction responses after nicotine administration was taken into consideration. Nicotinic ACh receptor antagonist responses were normalized with respect to maximal responses obtained after nicotine employment. Data were expressed as the mean  $\pm$  SEM. Groups were compared statistically using general linear models of an analysis of variance (ANOVA), followed by a post-hoc analysis with the Bonferroni test. *p* <0.05 was considered statistically significant.

# Results

The EFS-induced contractile responses were measured in rabbit urine bladder tissues. The mean magnitude of the EFS-induced contractile responses was 2.08 (±0.17) g at an 8-Hz stimulation frequency. EFS-induced contractile responses were abrogated by 10<sup>-6</sup> M TTX. EFS-induced contractile responses were decreased significantly in response to administration of atropine (10<sup>-6</sup> M, 53.39 ± 3.33) or  $\alpha,\beta$ -methylene-ATP (10<sup>-5</sup> M, 45.56% ± 0.67%; *p*<0.05). The combined administration of atropine and  $\alpha,\beta$ -methylene-ATP abrogated the EFS-induced responses in rabbit bladder tissues (Figure 1).

Nicotine  $(3 \times 10^{-5} \text{ M})$  increased the amplitudes of EFS-induced contractile responses  $(23.67\% \pm 1.75\%, p<0.05)$  (Figure 2). These enhancements were reproducible and did not change significantly during the second period of EFS after washing. No tachyphylaxis was observed during the experiments. Nicotine-induced EFS contractile responses were largely inhibited by hexamethonium, mecamylamine, and dihydro- $\beta$ erythroidine (percentages of inhibition: 84.18%  $\pm$ 7.81%, 83.94%  $\pm$  9.28%, and 72.43%  $\pm$  12.05%, respectively; p < 0.05). Further,  $\alpha$ -bungarotoxin partly inhibited nicotine-induced responses (per-




**Figure 1.** The effects of sodium channel blocker TTX, purinergic receptor desensitizer  $\alpha$ , $\beta$ -methylene ATP, muscarinic receptor antagonist Atropine, and the combination of  $\alpha$ , $\beta$ -methylene ATP and Atropine on EFS induced contractile responses in rabbit urine bladder strips. TTX and  $\alpha$ , $\beta$ -methylene ATP - Atropine combination completely blocked EFS induced responses. All points are given as the means  $\pm$  SEM (\*, p < 0.05).

centage of inhibition:  $24.83\% \pm 4.73\%$ ; p<0.05) (Figure 3). Hexamethonium, dihydro- $\beta$ erythroidine, mecamylamine, and  $\alpha$ -bungarotoxin had no significant effect on EFS-induced contractile responses.

#### Discussion

Nicotine, a non-specific nAChR agonist, was found to enhance EFS-mediated contractile responses in this study in a reversible manner and without any detectable tachyphylaxis developed. Nicotine was shown to increase EFS-induced responses transiently in various tissues, such as rabbit bladder, gastric fundus, corpus cavernosum, and myometrium<sup>9-12</sup>. TTX, a Na<sup>+</sup> channel blocker, completely abrogated the EFS-induced responses in the present experiments, suggesting these responses were induced by nerve stimulation. We have previously demonstrated that TTX is capable of abolishing EFS-mediated responses in the bladder. In that particular study, we also showed that nitric oxide and prostaglandins did not contribute to the nicotine-induced enhancement of EFS responses, and cadmium, a voltage-gated calcium channel blocker, reduced the aforementioned effects of nicotine, suggesting the crucial role of calcium influx through voltage-gated calcium channels<sup>9</sup>. In the present study, nicotine's effect on EFS-mediated contractile responses was strongly diminished by hexamethonium, mecamylamine, dihydro- $\beta$ -erythroidine (84.18%)  $\pm$  7.81%, 83.94%  $\pm$  9.28%, and 72.43%  $\pm$ 12.05%, respectively; p < 0.05), and, to a lesser extent,  $\alpha$ -bungarotoxin (24.83% ± 4.73; p<0.05).

Parasympathetic transmission in the rabbit bladder is mainly mediated by postganglionic nerves that use (co-transmit) ACh and ATP<sup>15,16</sup>. Thus, EFS-induced mechanical responses in smooth muscle preparations are successfully used for the investigation of autonomic innervation. The present work aimed to evaluate the involvement of cholinergic activation in EFS-mediated contractile responses in the presence of atropine, a muscarinic receptor blocker. Furthermore, for the evaluation of the involvement of the purinergic system in EFS-mediated contractions,  $\alpha$ , $\beta$ -methylene-ATP was used for blocking purinergic receptors. These agents individually inhibited EFS responses and, when administered together, abrogated EFS-induced responses in the rabbit bladder, suggesting that parasympathetic system is a prominent regulatory factor in



**Figure 2.** Effect of nicotine  $(3x10^{-5} \text{ M})$  on EFS induced contractile responses. Each point is expressed as a percentage of the control and is given as the mean  $\pm$  SEM (\*, p < 0.05).

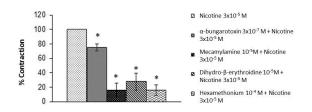
the rabbit bladder via cholinergic and purinergic co-transmissions. This finding is consistent with previous researches<sup>15,16</sup>.

The nAChRs play a crucial role in the regulation of bladder functions. Fast synaptic transmissions in autonomic ganglia and nAChR activation in the parasympathetic neurons of the bladder yield detrusor muscle contractions<sup>17</sup>. Additionally, nAChRs are also found in urothelium<sup>14</sup>, dorsal root ganglion sensory neurons<sup>18</sup>, and primary afferent terminals of spinal medulla<sup>19</sup>, suggesting a possible functional role for nAChRs in the modulation of bladder function, either in the periphery or in the central nervous system

We have previously demonstrated that the  $\alpha$ 3 $\beta$ 4 and  $\alpha$ 4 $\beta$ 2 subunits of nAChRs play a role in the nicotine-induced augmentation of EFSmediated contractions in rabbit gastric fundus<sup>20</sup>. In another report<sup>21</sup>, the  $\alpha$ 3 $\beta$ 4,  $\alpha$ 4 $\beta$ 2, and  $\alpha$ 7 subunits of nAChRs were shown to contribute to nicotine's augmentation effect on EFS-mediated relaxation responses in rabbit corpus cavernosum. However, there is insufficient information on the subunit composition of nAChRs being expressed in the pelvic plexus and intramural ganglia of the rabbit bladder. Studies carried out in knock-out mice lacking the  $\alpha$ 3 nAChR subunit alone or the  $\beta 2$  and  $\beta 4$  subunits together suggest  $\alpha$ 3,  $\beta$ 2, and  $\beta$ 4 are among the most important nAChRs involved in the regulation of the urinary system. Both  $\alpha$ 3-/- and  $\beta$ 2-/-  $\beta$ 4-/- knock-out animals are prone to develop severe bladder distension on post-natal day 2, followed by overflow incontinence. In animals that managed to survive more than a week were urinary contaminations, and their urine was often cloudy; in some cases, there was a massive bladder stone formation that completely occupied the bladder<sup>17,22,23</sup>. Nicotine was found to fail to induce bladder smooth muscle contractions in  $\alpha$ 3- and  $\beta$ 2 $\beta$ 4-null mutant mice, whereas EFS or muscarinic agonist administration elicited contractions. Probable functional ACh receptors composed of the  $\alpha 3$ ,  $\beta 2$ , and  $\beta 4$ subunits include the  $\alpha 3\beta 2$  and  $\alpha 3\beta 4$  nicotinic receptor sub-types, also known as  $\alpha 3^*$  receptors<sup>22,23</sup>. Beckel et al<sup>14</sup> claim that  $\alpha 3^*$  nicotinic receptors in the bladder epithelium release excitatory mediators of the micturition reflex; besides, the intravesical administration of hexamethonium (ganglionic  $\alpha 3^*$  nicotinic receptor antagonist) can increase inter-contractions.

The expression levels of nicotinic subunits in the bladder were analyzed in several studies<sup>14,24,25</sup>. Beckel et al<sup>14</sup> showed the mRNA expression of the  $\alpha 3$ ,  $\alpha 5$ ,  $\alpha 7$ ,  $\beta 3$ , and  $\beta 4$  nicotinic subunits in rat urothelial cells using RT-PCR. In addition, the protein expression levels of the  $\alpha 3$ and  $\alpha 7$  subunits were shown in rat urothelial cells by western blotting. In another study, the expressions of each subunit ( $\alpha$ ,  $\beta$ , and  $\varepsilon$ ) were demonstrated in rat whole bladder using realtime PCR<sup>24</sup>. Bschleipfer et al<sup>25</sup> also showed the expression and distribution of all MR sub-types (M1R-M5R) and the nAChR  $\alpha 7$ , 9, and 10 subunits in the human urothelium at both the mRNA and protein levels.

Masuda et al<sup>26</sup> showed *in vivo* that nicotine employed via intra-vesical route had a decreasing effect on inter-contraction intervals, and this effect was dose-dependent. Further, the co-application of mecamylamine and pretreatment with capsaicin eliminated the mentioned effects. This latter paper suggested an induction of detrusor muscle activity via nicotinic receptor activation over capsaicin-sensitive C-fiber afferents of the bladder. The observed up-regulation of the  $\alpha 3$ ,  $\beta 2$ , and  $\beta 4$  subunits of nicotinic receptors in rat urine bladders in response to multiple administrations of nicotine may highlight the possible involvement of tobacco smoking in the development of lower urinary tract symptoms<sup>26-28</sup>.



**Figure 3.** Effects of nicotinic receptor antagonists on nicotine induced increases in EFS-elicited contractile responses in bladder stips. Data is presented as (%) change in respect with nicotine induced maximal responses. All data points are given as the means  $\pm$  S.E.M. (\*, p < 0.05).

# Conclusions

In this study, nicotine increased EFS-induced contractile responses in the isolated rabbit urine bladders. Hexamethonium, mecamylamine, and dihydro-\beta-erythroidine largely inhibited the nicotine-mediated enhancement of EFS-induced contractile responses, while  $\alpha$ -bungarotoxin partly inhibited nicotine's mentioned effect. These findings demonstrate that EFS-induced neurogenic contractions in rabbit urine bladder smooth muscle strips are mediated by purinergic and cholinergic transmissions, and the  $\alpha 4\beta 2$ ,  $\alpha 3\beta 4$ , and  $\alpha 7$ sub-types of nAChRs contribute to the enhancement effect of nicotine on EFS-induced contractile responses. Further investigation are needed to demonstrate the existence of the  $\alpha 3\beta 4$ ,  $\alpha 4\beta 2$ , and  $\alpha$ 7 sub-types of nicotinic acetylcholine receptor proteins, which play a role in cholinergic/purinergic neurotransmission in the bladder.

#### Acknowledgements

This work was supported by the Gazi University Unit of Scientific Research Projects (Project number: 01/2006-17).

# **Conflict of Interest**

The Authors declare that they have no conflict of interests.

# References

- CHANGEUX JP, TALY A. Nicotinic receptors, allosteric proteins and medicine. Trends Mol Med 2008; 14: 93-102.
- NEWMAN MB, ARENDASH GW, SHYTLE RD, BICKFORD PC, TIGHE T, SANBERG PR. Nicotine's oxidative and antioxidant properties in CNS. Life Sci 2002; 71: 2807-2820.
- GAHRING LC, ROGERS SW. Neuronal nicotinic acetylcholine receptor expression and function on nonneuronal cells. AAPS J 2006; 7: 885-894.
- 4) LUKAS RJ, CHANGEUX JP, LE NOVÈRE N, ALBUQUERQUE EX, BALFOUR DJ, BERG DK, BERTRAND D, CHIAPPINELLI VA, CLARKE PB, COLLINS AC, DANI JA, GRADY SR, KEL-LAR KJ, LINDSTROM JM, MARKS MJ, QUIK M, TAYLOR PW, WONNACOTT S. International Union of Pharmacology. XX. Current status of the nomenclature for nicotinic acetylcholine receptors and their subunits. Pharmacol Rev 1999; 51: 397-401.
- ELGOYHEN AB, VETTER DE, KATZ E, ROTHLIN CV, HEINE-MANN SF, BOULTER J. Alpha10: a determinant of nicotinic cholinergic receptor function in mammalian vestibular and cochlear mechanosensory hair cells. Proc Natl Acad Sci USA 2001; 98: 3501-3506.

- LISTERUD M, BRUSSAARD AB, DEVAY P, COLMAN DR, ROLE LW. Functional contribution of neuronal AChR subunits revealed by antisense oligonucleotides. Science 1991; 254: 1518-1521.
- 7) MANDELZYS A, PIÉ B, DENERIS ES, COOPER E. The developmental increase in Ach current densities on rat sympathetic neurons correlates with changes in nicotinic ACh receptor alpha-subunit gene expression and occurs independent of innervation. J Neurosci 1994; 14: 2357-2364.
- RUST G, BURGUNDER JM, LAUTERBURG TE, CACHELIN AB. Expression of neuronal nicotinic acetylcholine receptor subunit genes in the rat autonomic nervous system. Eur J Neurosci 1994; 6: 478-485.
- 9) VURAL IM, OZTURK GS, ERCAN ZS, SARIOGLU Y. Nicotine potentiates the neurogenic contractile response of rabbit bladder tissue via nicotinic acetylcholine receptors: nitric oxide and prostaglandins have no role in this process. Life Sci 2007; 80: 1123-1127.
- ILHAN SO, VURAL IM, DILEKOZ E, OZTURK GS, SARIOGLU Y. Enhancement effects of nicotine on neurogenic contractile responses in rabbit gastric fundus. Eur J Pharmacol 2007; 561: 182-188.
- BOZKURT NB, VURAL IM, SARIOGLU Y, PEKINER C. Nicotine potentiates the nitrergic relaxation responses of rabbit corpus cavernosum tissue via nicotinic acetylcholine receptors. Eur J Pharmacol 2007; 558: 172-178.
- 12) NAS T, BARUN S, OZTURK GS, VURAL IM, ERCAN ZS, SARIOGLU Y. Nicotine potentiates the electrical field stimulation-evoked contraction of non-pregnant rabbit myometrium. Tohoku J Exp Med 2007; 211: 187-193.
- GALLAGHER JP, GRIFFITH WH, SHINNICK-GALLAGHER P. Cholinergic transmission in cat parasympathetic ganglia. J Physiol 1982; 332: 473-486.
- 14) BECKEL JM, KANAI A, LEE SJ, DE GROAT WC, BIRDER LA. Expression of functional nicotinic acetylcholine receptors in rat urinary bladder epithelial cells. Am J Physiol Renal Physiol 2006; 290: 103-110.
- HOYLE CH, CHAPPLE C, BURNSTOCK G. Isolated human bladder: evidence for an adenine dinucleotide acting o n P2X-purinoceptors and for purinergic transmission. Eur J Pharmacol 1989; 174: 115-118.
- HOYLE CH. Non-adrenergic, non-cholinergic control of the urinary bladder. World J Urol 1994; 12: 233-244.
- DE BIASI M, NIGRO F, XU W. Nicotinic acetylcholine receptors in the autonomic control of bladder function. Eur J Pharmacol 2000; 393: 137-140.
- 18) HABERBERGER RV, BERNARDINI N, KRESS M, HARTMANN P, LIPS KS, KUMMER W. Nicotinic acetylcholine receptor subtypes in nociceptive dorsal root ganglion neurons of the adult rat. Auton Neurosci 2004; 113: 32-42.
- 19) KHAN I, OSAKA H, STANISLAUS S, CALVO RM, DEERINCK T, YAKSH TL, TAYLOR P. Nicotinic acetylcholine receptor distribution in relation to spinal neurotransmission pathways. J Comp Neurol 2003; 467: 44-59.
- 20) VURAL IM, OZTURK FINCAN GS, BOZKURT NB, ERCAN ZS, SARIOGLU Y. Role of nicotinic acetylcholine re-

1640

ceptor subtypes on nicotine-induced neurogenic contractile response alternation in the rabbit gastric fundus. Eur J Pharmacol 2009; 602: 395-398.

- 21) OZTURK FINCAN GS, VURAL IM, ERCAN ZS, SARIOGLU Y. Enhancement effects of nicotine on neurogenic relaxation responses in the corpus cavernosum in rabbits: the role of nicotinic acetylcholine receptor subtypes. Eur J Pharmacol 2010; 627: 281-284.
- 22) XU W, GELBER S, ORR-URTREGER A, ARMSTRONG D, LEWIS RA, OU CN, PATRICK J, ROLE L, DE BIASI M, BEAUDET AL. Megacystis, mydriasis, and ion channel defect in mice lacking the alpha3 neuronal nicotinic acetylcholine receptor. Proc Natl Acad Sci USA 1999; 96: 5746-5751.
- 23) XU W, ORR-URTREGER A, NIGRO F, GELBER S, SUTCLIFFE CB, ARMSTRONG D, PATRICK JW, ROLE LW, BEAUDET AL, DE BIASI M. Multiorgan autonomic dysfunction in mice lacking the beta2 and the beta4 subunits of neuronal nicotinic acetylcholine receptors. J Neurosci 1999; 19: 9298-9305.

- 24) YAMAMOTO N, YOSHIDA A, TAKI Y, ONOUE S, KAGAWA Y, YAMADA S. Up-regulation of nicotinic and muscarinic receptor mRNA in rat bladder by repeated administration of nicotine in relation to the pharmacokinetics. Life Sci 2011; 89: 343-348.
- BSCHLEIPFER T, SCHUKOWSKI K, WEIDNER W, GRANDO SA, SCHWANTES U, KUMMER W, LIPS KS. Expression and distribution of cholinergic receptors in the human urothelium. Life Sci 2007; 80: 2303-2307.
- 26) MASUDA H, HAYASHI Y, CHANCELLOR MB, KIHARA K, DE GROAT WC, DE MIGUEL F, YOSHIMURA N. Roles of peripheral and central nicotinic receptors in the micturition reflex in rats. J Urol 2006; 176: 374-379.
- NUOTIO M, JYLHÄ M, KOIVISTO AM, TAMMELA TL. Association of smoking with urgency in older people. Eur Urol 2001; 40: 206-212.
- 28) DALLOSSO HM, MCGROTHER CW, MATTHEWS RJ, DON-ALDSON MM. Leicestershire MRC Incontinence Study Group. The association of diet and other lifestyle factors with overactive bladder and stress incontinence: a longitudinal study in women. BJU Int 2003; 92: 69-77.